Fax: +974 444 19578

ا**لبنك التجاري للخدمات المالية (ذ.م.م.)** ص.ب ٢٣٢٣، الدوحة، قطر هاتف: ٩٧٢٢ ع٩٧٤ + فاكس : ٩٧٧٨ ع٩٤٤ ع٩٧٨+



March 26, 2023

#### **GLOBAL MARKETS**

| Indices                 | Closing_ | Cha     | nge   | Perforn | nance   |
|-------------------------|----------|---------|-------|---------|---------|
| muices                  | Level    | Value   | (%)   | MTD (%) | YTD (%) |
| Global                  |          |         |       |         |         |
| S&P 500                 | 3,971.0  | 22.3    | 0.6   | 0.5     | 3.4     |
| Dow Jones Ind. Average  | 32,237.5 | 132.3   | 0.4   | (1.3)   | (2.7)   |
| Nasdaq 100              | 12,767.0 | 37.8    | 0.3   | 6.9     | 16.7    |
| FTSE 100                | 7,405.5  | (94.2)  | (1.3) | (6.4)   | (0.6)   |
| DAX 30                  | 14,957.2 | (253.2) | (1.7) | (2.3)   | 7.4     |
| CAC 40                  | 7,015.1  | (124.2) | (1.7) | (3.0)   | 8.4     |
| BIST 100                | 5,032.0  | (30.0)  | (0.6) | (5.5)   | (8.7)   |
| Nikkei                  | 27,385.3 | 34.4    | 0.1   | (0.5)   | 4.9     |
| Hang Seng               | 19,915.7 | (134.0) | (0.7) | (3.4)   | 0.7     |
| Shanghai Composite      | 3,265.7  | (21.0)  | (0.6) | (1.4)   | 5.7     |
| BSE Sensex              | 57,527.1 | (398.2) | (0.7) | (3.2)   | (5.4)   |
| GCC                     |          |         |       |         |         |
| QE Index                | 10,006.2 | 26.2    | 0.3   | (5.4)   | (6.3)   |
| Saudi Arabia (TASI)     | 10,446.4 | 95.9    | 0.9   | 2.5     | (1.0)   |
| UAE (ADX)               | 9,502.5  | (47.7)  | (0.5) | (3.6)   | (6.9)   |
| UAE (DFM)               | 3,349.5  | (14.4)  | (0.4) | (2.8)   | 0.4     |
| Kuwait (KSE)            | 7,050.9  | (10.8)  | (0.2) | (2.8)   | (3.3)   |
| Oman (MSM)              | 4,871.0  | (25.5)  | (0.5) | 1.9     | (0.0)   |
| Bahrain (BAX)           | 1,898.5  | (3.4)   | (0.2) | (1.7)   | 0.2     |
| MSCI GCC                | 665.1    | (2.0)   | (0.3) | (0.8)   | (4.1)   |
| Dow Jones Islamic       | 5,146.8  | (2.4)   | (0.1) | 2.2     | 6.4     |
| Commodity               |          |         |       |         |         |
| Brent (USD/bbl)         | 75.0     | (0.9)   | (1.2) | (10.6)  | (8.7)   |
| WTI (USD/bbl)           | 69.3     | (0.7)   | (1.0) | (10.1)  | (10.0)  |
| Natural Gas (USD/mmBTU) | 2.2      | 0.1     | 2.9   | (19.3)  | (44.4)  |
| Gold Spot (USD/t oz.)   | 1,982.1  | (11.7)  | (0.6) | 8.4     | 7.7     |
| Copper (USD/lb)         | 4.1      | (0.0)   | (1.1) | 0.1     | 8.9     |
| Source: Refinitiv Eikon |          |         |       |         |         |

## **QATAR MARKET OVERVIEW**

Source: Refinitiv Eikon

| ~                   | ~ · · · · · · · · · · · · · · · · · · · |            |                       |                          |  |  |  |  |
|---------------------|---|------------|-----------------------|--------------------------|--|--|--|--|
| GCC Fundamentals    | P/E<br>(x)                              | P/B<br>(x) | Dividend<br>Yield (%) | Value Traded<br>(USD mn) |  |  |  |  |
| Qatar All Share     | 11.2                                    | 1.2        | 4.7                   | 103.1                    |  |  |  |  |
| DSM 20              | 11.1                                    | 1.2        | 4.8                   | 90.5                     |  |  |  |  |
| Saudi Arabia (TASI) | 16.5                                    | 2.2        | 3.4                   | 1,163.5                  |  |  |  |  |
| UAE (ADX)           | 16.1                                    | 2.4        | 2.2                   | 248.5                    |  |  |  |  |
| UAE (DFM)           | 9.3                                     | 1.1        | 4.9                   | 62.3                     |  |  |  |  |
| Kuwait (KSE)        | 17.3                                    | 1.5        | 3.2                   | 201.4                    |  |  |  |  |
| Oman (MSM)          | 11.1                                    | 0.8        | 4.7                   | 12.7                     |  |  |  |  |
| Bahrain (BAX)       | 8.0                                     | 0.9        | 5.6                   | 2.5                      |  |  |  |  |

| Quital Hading Activity | CIOSC | TD CII | unge | 1 Citorinance      |        | VOI.         |  |        |
|------------------------|-------|--------|------|--------------------|--------|--------------|--|--------|
|                        | Price | Value  | (%)  | YTD YoY (%)<br>(%) |        | 110 101 (70) |  | ('000) |
| Top Gainers            |       |        |      |                    |        |              |  |        |
| QAT GEN INS & RINS     | 0.9   | 0.1    | 9.5  | (15.9)             | (51.9) | 52.3         |  |        |
| QAT GER MED DE         | 0.9   | 0.1    | 7.2  | (28.6)             | (62.9) | 18,517.9     |  |        |
| QA INDUS MANF          | 2.8   | 0.1    | 2.9  | (11.9)             | (11.6) | 11.0         |  |        |
| ESTITHMAR HLD          | 1.9   | 0.0    | 2.1  | 8.1                | (18.8) | 24,205.3     |  |        |
| WIDAM FOOD CO          | 1.3   | 0.0    | 2.1  | (37.1)             | (59.6) | 134.1        |  |        |

Oatar Trading Activity Close 1D Change Performance

8.8 21.7 NA Top Losers DLALA' BROKERA 0.7 (0.0)(1.8)(37.6)(70.5)1,292.7 NA (43.3)OLM LIFE (0.0)(38.5)12.5 3.0 (1.7)5.5 **GULF WAREHOUSI** 3.7 (0.0)(1.3)(9.8)(14.7)6.2 8.9 **GULF INTR SERV** 18.0 (13.7)1.348.0 11.0 1.7 (0.0)(1.3)**QATAR INS CO** (15.3)(34.9)688.8 76.6 1.6 (0.0)(1.2)

Source: Refinitiv Eikon; Note: Prices are in local currency.

#### **MARKET COMMENTARY**

#### Global

US stocks closed higher on Friday, marking the end of a tumultuous week as Federal Reserve officials calmed investor fears over a potential liquidity crisis in the banking sector. The DJIA rose 0.4%, the S&P 500 gained 0.6% and the Nasdaq 100 added 0.3%.

A steep sell-off in banking stocks hit European indexes, as worries about the stability of the financial sector intensified, with Deutsche Bank tumbling as cost of insuring the German bank's debt against the risk of default jumped to a more than four-year high. The pan-European STOXX 600 index fell 1.4%.

Japanese Nikkei share average fell 0.1%, as a stronger JPY raised concerns about denting domestic companies' earnings, while investors continued to remain concerned about a wider banking crisis. China and Hong Kong stocks fell, as elevated Sino-US geopolitical tensions dented investor sentiment.

#### GCC

The benchmark index in Saudi Arabia ended 0.9% higher, extending previous session's gains. The index was lifted by gains in almost all sectors with Al Rajhi Bank surging 1.2%. In Dubai, the main share index closed 0.4% lower, dragged down by a more than 5% decline in lender Dubai Islamic Bank, its biggest intraday fall in over 10 months, as it traded ex-dividend. Abu Dhabi's index fell 0.5%, in its second consecutive session of losses, pressured by a 2.2% decrease in First Abu Dhabi Bank.

#### Qatar

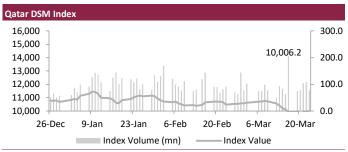
P/E

TTM

13.4

83.3

Qatar's benchmark index gained 0.3%, help by the Qatar General Insurance & Reinsurance up (+9.5%) and the Qatar German for Medical Devices (+7.2%) were the top gainer of the day. Out of the 47 traded stocks, 24 advanced, 18 declined and 5 remained unchanged. Total traded volume in the market was lower than the previous trading session. The Industrials index up 0.6% and the Telecoms index advanced by 0.4% while Insurance index declined by 0.9%.



Source: Refinitiv Eikon **QE Sector Indices Closing Level** 1D Change (%) **Banks & Financial Services** 4,229.8 0.3 Consumer Goods & Services 7,556.4 0.0 Industrials 3,972.6 0.6 Insurance 1,876.3 (0.9)Real Estate 1,394.2 (0.1)Telecoms 1,417.1 0.4 3,880.0 Transportation (0.4)Source: Refinitiv Eikon

| Qatar Trading Summary | Buy (%) | Sell (%) |
|-----------------------|---------|----------|
| Qatari Individuals    | 26.2    | 28.8     |
| Qatari Institutions   | 32.6    | 25.2     |
| Qatari – Total        | 58.8    | 54.1     |
| Foreign Individuals   | 10.3    | 11.7     |
| Foreign Institutions  | 30.9    | 34.3     |
| Foreign – Total       | 41.2    | 45.9     |

Source: Qatar Exchange

Tel: +974 4449 5522 Fax: +974 444 19578 **البنك التجاري للخدمات المالية (ذ.م.م.)** ص.ب ٢٣٣٣، الدوحة، قطر هاتف: ٩٧٢٢ ع٩٧٤ + فاكس: ٩٧٧٨ ع٩٤٤ ع٩٧٨+



March 26, 2023

### **GLOBAL NEWS**

- New orders for key US-made capital goods increased unexpectedly in February, but data for the previous month were revised sharply lower, implying that business spending on equipment may struggle to rebound in the Q1. (Source: Reuters)
- As they gathered for a policy meeting this week, Federal Reserve officials said there was no evidence that financial stress was worsening, allowing them to stay focused on lowering inflation with another interest rate increase. (Source: Reuters)
- European Union leaders and the ECB attempted to calm market jitters by presenting a united front on the banking sector, claiming that EU lenders are well capitalized and liquid because of lessons learned from the 2008 Lehman Brothers collapse. (Source: Reuters)
- Business activity in the eurozone unexpectedly increased this month as consumers spent more on services, but weakening demand for manufactured goods exacerbated the factory sector's downturn, according to surveys. (Source: Reuters)
- Japan's core consumer prices rose 3.1% YoY in February, slowing from a four-decade high as government subsidies on utility bills kept inflationary pressures at bay, while rising food prices threaten to dampen household sentiment, according to government data. (Source: Mainichi)
- Toshiba Corp. announced that it has agreed to accept a buyout offer from a consortium led by Tokyo-based fund Japan Industrial Partners Inc. in a deal worth approximately JPY 2tn (USD 15bn). (Source: Mainichi)
- The China Banking and Insurance Regulatory Commission announced that from 2020 to 2022, it will promote the disposal of non-performing assets totaling CNY 9.2tn (USD 1.34tn) for banking and insurance institutions. (Source China Daily)
- According to policy advisers and experts, China needs to increase domestic demand while addressing weak links in its financial system to prepare for any potential misstep by the US Federal Reserve that could exacerbate the recent banking turmoil. (Source: China Daily)
- According to official figures, Turkey's unemployment rate was 10.4% last year, down from 12% in 2021. According to the Turkish Statistical Institute, the number of unemployed people in the country aged 15 and up fell by 337,000 in 2022, to 3.58mn, compared to the previous year. (Source: Daily News)

#### **GCC NEWS**

- Due to strong investor demand, Al Ansari Financial Services, a UAE-based exchange house looking to raise up to AED 772.5mn (USD 210.4mn) in its ongoing IPO, has increased the size of the retail tranche from 5% to 7.5% of its share capital. (Source: Zawya)
- Dubai National Air Travel Agency, a leading global provider of air and travel services, announced that it has expanded its long-standing partnership with American Airlines to support the carrier's expanding business in India. (Source: Emirates News)
- As the emirate strives to become a regional financial hub, the Central Bank of the UAE has launched its digital currency implementation strategy as part of the bank's Financial Infrastructure Transformation initiative. (Source: Arab News)
- Emirates NBD, a leading banking group in the MENAT region, has renewed its strategic partnership with Plug and Play Abu Dhabi, the world's largest innovation enabler, and is looking for FinTech's to help it with risk management. (Source: Zawya)
- Ares Management Corporation, a global alternative investment manager based in Los Angeles, has formed a joint venture with the

- Abu Dhabi investment firm Mubadala to invest in global credit secondary opportunities. (Source: Trade Arabia)
- Aramco has signed a non-binding MoU with Samsung Electronics Co., Ltd., outlining preliminary plans for a strategic collaboration to localize an industrial 5G technology ecosystem in Saudi Arabia, beginning with private networks. (Source: Saudi Agency)
- The National Debt Management Center has announced the completion of its March issuance under the Saudi government-backed SAR sukuk program. The total amount received for the sukuk was SAR 8.342bn (USD 2.2bn), with a total amount allocated of SAR 3.374bn (USD 898mn). (Source: Trade Arabia)
- Traders recognize Saudi Arabia's investment potential, with the number of funds operating in the Kingdom reaching an all-time high, the number of investment funds in the Kingdom reached 941 in the final three months of last year, a 25% increase over the same period in 2021. (Source: Arab News)
- Moody's Investors Service has upgraded Saudi Arabia's PIF and Aramco's ratings from stable to positive, bringing the Kingdom's total to six. The improvement in outlook is due to the strength of Saudi Arabia's economy, which was also upgraded to positive from stable earlier this month. (Source: Arab News)
- ▶ The Saudi Central Bank raised its interest rate by 25 BPS to 5.5%, mirroring the US Federal Reserve's move to combat inflation. According to a statement from the bank, also known as SAMA, its Reverse Repo rate has increased to 5%. (Source: Trade Arabia)
- The Arabian Plastic Industrial Co. has received SAR 105.5mn (USD 29mn) in funding from the Saudi Investment Bank, bringing a new plastics factory in Riyadh one step closer. (Source: Arab News)
- The Central Bank of Oman raised its reporate for local banks by 25 BPS to 5.50%. The bank stated in a statement that this decision was made in response to the US Federal Reserve Board's announcement, to raise the Interest on Reserve Balances by 25 BPS. (Source: Oman Observer)
- Bank ABC has signed agreements with Temenos and NdcTech to replace its core banking systems for retail, corporate, and wholesale operations, as well as to power its subsidiary, ila Bank, with Temenos' cloud-based core banking platform. (Source: Gulf News)
- Kuwait Projects Company reported a net profit of KWD 25.2mn (USD 82.3mn) for the FY-22, up 44% from KWD 17.5mn in net profit (USD 57.1mn) reported at the end of 2021. Earnings per share increased 15% from 6 fils (USD 2 cents) in 2021 to 6.9 fils (USD 2.3 cents) in 2022. (Source: Gulf News)

## **QATAR NEWS**

- According to the Doha-based Gas Exporting Countries Forum, Qatar delivered 12 more LNG cargoes in the first two months of 2023 than in the same period in 2022. According to GECF's latest monthly report, the number of LNG shipments in the first two months of 2023 reached 1,047, up 4% (or 41 more) than the same period in 2022. (Source: Gulf News)
- ▶ The Ooredoo Group participated successfully in Mobile World Congress, the world's largest and most influential connectivity platform. Signing new major partnerships with the goal of improving the world of the company's customers on a global scale. (Source: Gulf Times)
- With the Qatar Central Bank raising key rates by 25 BPS, the country has seen a cumulative 4.5% increase in rates since January 2022 due to fixed exchange parity with the US dollar. (Source: Gulf News)
- Suzuki Motors Corporation Japan officials praised the long-standing partnership the company has had with Teyseer Motors in Qatar, an important and growing market in the Middle East. (Source: The Peninsula)

البنك التجاري للخدمات المالية (ذ.م.م.) ص.ب ٢٣٣٣، الدوحة، قطر هاتف: ٩٧١٢ ع٩٧٤ ع٩٧٠ فاكس: ٩٧٧٨ ع٩٧٤ ع٩٧٨



March 26, 2023

#### **FX RATES**

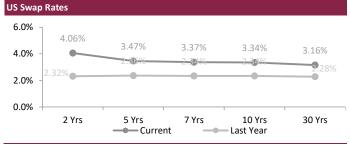
| Currencies | Value    | Currencies | Value  |
|------------|----------|------------|--------|
| EUR/USD    | 1.0789   | USD/QAR    | 3.6385 |
| USD/JPY    | 130.6900 | EUR/QAR    | 3.9256 |
| GBP/USD    | 1.2260   | JPY/QAR    | 0.0278 |
| USD/CHF    | 0.9199   | GBP/QAR    | 4.4608 |
| USD/CAD    | 1.3744   | CHF/QAR    | 3.9553 |
| AUD/USD    | 0.6645   | CAD/QAR    | 2.6473 |
| NZD/USD    | 0.6201   | AUD/QAR    | 2.4178 |
| USD/INR    | 81.8340  | INR/QAR    | 0.0445 |
| USD/TRY    | 19.0457  | TRY/QAR    | 0.1910 |
| USD/ZAR    | 18.1570  | ZAR/QAR    | 0.2004 |
| USD/BRL    | 5.2463   | BRL/QAR    | 0.6935 |

Source: Refinitiv Eikon

### **INTERBANK OFFERING & US SWAP RATES**

| Duration | Overnight | 1 Week | 1 Month | 3 Month | 1 Year |
|----------|-----------|--------|---------|---------|--------|
| LIBOR    | 4.81      | 0.08   | 4.85    | 5.13    | 5.11   |
| EURIBOR  | (0.65)    | 2.88   | 2.93    | 3.03    | 3.53   |
| QAIBOR   | 5.05      | 5.10   | 5.25    | 5.35    | 5.75   |
| SAIBOR   | 5.10      | 5.20   | 5.42    | 5.57    | 5.71   |
| EIBOR    | 4.72      | 4.88   | 4.96    | 5.04    | 4.81   |
| BMIBOR   | 5.50      | 5.73   | 6.42    | 6.27    | 6.37   |
| KIBOR    | 2.44      | 3.75   | 3.94    | 4.25    | 4.69   |

Source: Refinitiv Eikon



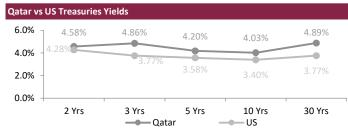
Source: Refinitiv Eikon

## **FX Commentary**

The USD reversed a losing streak to gain against major peers as risk aversion strengthened appetite for the reserve currency. The US Dollar index was up 0.6% at 103.12.

The EUR/USD traded down 0.7% at 1.0759 as inflation remains alive and there won't be any talk of loosening policy in the near term. The GBP/USD went down 0.5% at 1.2230 as UK retail sales unexpectedly rebounded by 1.2% in February from the month before, returning sales volumes to their pre-pandemic level, but this is having little impact, after the BoE hinted on Thursday that it may have ended its run of rate hikes. The USD/JPY traded down 0.1% at 130.69. The USD/CNY traded up 0.7% at 6.8675. The USD/CAD went up 0.2% at 1.3744. The risk-sensitive AUD/USD traded down 0.6% at 0.6645 and the NZD/USD traded down 0.8% at 0.6201.

### **SOVEREIGN YIELD CURVES & CDS SPREAD**



Source: Refinitiv Eikon, Investing.com

| 5 Years CDS | Spread   | 6M Change |
|-------------|----------|-----------|
| US          | 26.0     | 4.5       |
| UK          | 28.0     | (12.2)    |
| Germany     | 15.1     | (3.0)     |
| France      | 25.0     | (2.5)     |
| Italy       | 112.3    | (46.8)    |
| Greece      | 124.0    | (60.7)    |
| Russia      | 13,775.2 | 0.0       |
| Japan       | 26.8     | 4.6       |

| 5 Years CDS  | Spread 6N | ∕I Change |
|--------------|-----------|-----------|
| Turkey       | 530.3     | (237.8)   |
| Brazil       | 247.1     | (35.8)    |
| Egypt        | 1,364.1   | 335.6     |
| Abu Dhabi    | 47.4      | (4.8)     |
| Bahrain      | 245.1     | (52.8)    |
| Dubai        | 90.1      | (37.7)    |
| Qatar        | 48.4      | (5.8)     |
| Saudi Arabia | 67.7      | 11.1      |

Source: Refinitiv Eikon, worldgovernmentbonds.com

# **ECONOMIC CALENDAR**

| Time  | Country | Event                     | Period | Survey | Prior |
|-------|---------|---------------------------|--------|--------|-------|
| 02:50 | Japan   | Service PPI               | Feb    | NA     | 1.60% |
| 08:00 | Japan   | Leading Indicator Revised | Jan    | NA     | -0.4  |

Source: Refinitiv Eikon

# **GCC COMPANY RESULTS**

| GCC COMPANY RESULTS          |               |         |         |                 |         |         |
|------------------------------|---------------|---------|---------|-----------------|---------|---------|
| Company Name                 | Revenues (mn) | YoY (%) | QoQ (%) | Net Profit (mn) | YoY (%) | QoQ (%) |
| Orascom Construction         | 1124.6        | 12.4    | -1.2    | 55.7            | 49.3    | 133.1   |
| L'azurde Company for Jewelry | 387.1         | -7.4    | -32.6   | 2.8             | NA      | -69.6   |
| Almunajem Foods Co           | 747.8         | 10.1    | 2.4     | NA              | NA      | NA      |
| Kuwait Projects Co Hold      | 264.8         | 50.2    | 55.7    | 19.3            | NA      | 3779.9  |
| Saudi Pharm Ind and Med Cor  | 369.3         | 1.1     | 3.4     | NA              | NA      | NA      |
| Saudi Airlines Catering Co   | 508.0         | 38.4    | 1.2     | 107.1           | 132.1   | 50.3    |
| Mezzan Holding Co            | 60.6          | 12.5    | 0.1     | 4.6             | NA      | NA      |
| Tabuk Cement Co              | 87.4          | 61.0    | 18.7    | NA              | NA      | NA      |
| Saudi Printing and Packaging | 232.3         | 9.4     | -11.1   | -3.0            | NA      | NA      |

Source: Refinitiv Eikon; Note: All figures are in local currency

البنك التجاري للخدمات المالية (ذ.م.م.) ص.ب ٢٣٢٣، الدوحة، قطر هاتف: ٩٧٢٢ ع٩٧٤ ع٩٧٠ فاكس: ٩٧٢٤ ١٩٥٧٨



March 26, 2023

## QSE MAIN FINANCIAL INDICATORS (as on 23rd March 2023)

| Complay   |                            | Dividend Yield | P/B Ratio | P/E Ratio | EPS   | BV/Share | Stock Price |                            |
|---|----------------------------|----------------|-----------|-----------|-------|----------|-------------|----------------------------|
| ONB   1.77   1.40   1.108   1.44   1.138   1.591   ONB   Ontar Islamic Bank   3.54   1.53   1.932   1.62   1.54   1.765   1.54   1.765   1.54   1.765   1.54   1.765   1.54   1.765   1.54   1.765   1.54   1.765   1.54   1.765   1.54   1.765   1.54   1.765   1.54   1.765   1.54      | Company                    | (%)            |           |           | (QR)  |          |             | Company                    |
| Comm. Sank of Qatar   | QNB                        |                |           |           |       | • • •    |             | QNB                        |
| Comm. Sank of Qatar   | Qatar Islamic Bank         | 3.54           | 1.53      | 10.92     | 1.62  | 11.54    | 17.65       | المصرف                     |
| Ahil Bank   | Comm. Bank of Qatar        | 4.27           | 0.93      | 9.38      | 0.62  | 6.31     | 5.86        | التجاري                    |
| الملياء (Int Hamise Bank  | Doha Bank                  | 4.75           | 0.35      | 6.40      | 0.25  | 4.54     | 1.58        | بنك الدوحة                 |
| الملياء (Int Hamise Bank  | Ahli Bank                  | 5.11           | 1.25      | 13.72     | 0.29  | 3.13     | 3.92        | الاهلى                     |
| Rayan     3.83     1.01     18.05     0.14     2.59     2.61     الحيال (إلى المعادل  | Intl. Islamic Bank         | 4.12           | 1.62      | 15.18     | 0.64  | 6.00     | 9.70        |                            |
| National Leasing  | Rayan                      | 3.83           | 1.01      | 18.05     | 0.14  | 2.59     | 2.61        | الريان                     |
| Dala   0.00   0.73   0.00   0.14   0.70   0.71   0.75     | Qatar First Bank (QFC)     | 0.00           | 0.88      | 11.35     | 0.07  | 1.17     | 0.89        | الأول QFC                  |
| Datar (Oman 1 0.00 0.62 90.60 0.01 0.82 0.51 1 1 1 1 1 1 1 1 1 1 1 1 1 1 1 1 1 1  | National Leasing           | 4.69           | 0.48      | 16.35     | 0.04  | 1.32     | 0.64        | الاجارة                    |
| Imma  | Dlala                      | 0.00           | 0.73      | 0.00      | -0.14 | 0.70     | 0.71        | دلالة                      |
| Banks   Financial Services   3.85   1.21   11.28   0.74   4.99   1.00   | Qatar Oman                 | 0.00           | 0.62      | 90.60     | 0.01  | 0.82     | 0.51        | قطروعمان                   |
| Zad Holding Company     3.88     3.41     22.55     0.71     4.69     16.00     0.90     كال الخليجة     1.00     0.00     0.00     0.00     0.00     0.00     0.00     0.00     0.00     0.00     0.00     0.00     0.00     0.00     0.00     0.00     0.04     0.05     1.24     0.52     0.05     1.24     0.52     0.00     1.24     0.05     5.92     2.00     1.00     1.00     0.04     2.12     3.40     1.00     0.00     0.04     0.00     0.03     1.00     0.04     1.22     3.40     0.00     0.03     1.00     0.04     1.08     1.28     0.00  | Inma                       | 1.54           | 1.22      | 18.75     | 0.17  | 2.67     | 3.25        | إنماء                      |
| العلياء والمساع المساع | Banks & Financial Services | 3.85           | 1.21      | 11.28     | 0.74  | 4.99     |             | البنوك والخدمات المالية    |
| Salam International   0.00   0.42   9.87   0.05   1.24   0.52   0.52   0.53   0.54   0.52   0.54   0.54   0.52   0.54   0.55   0.54   0.55   0.54   0.55    | Zad Holding Company        | 3.88           | 3.41      | 22.55     | 0.71  | 4.69     | 16.00       | زاد                        |
| Medicare     443     1.60     21.04     0.28     3.70     5.92     قابل السياما       Cinema     1.77     1.60     76.79     0.04     2.12     3.40     السياما       Ed. Light     5.46     1.78     15.31     1.08     9.25     16.48     2.40     0.00     -0.34     1.08     1.28     1.28     chl     4.70     1.08     1.28     1.28     1.28     chl     4.70     0.00     0.04     1.08     1.28     1.28     1.28     1.28     1.28     1.28     1.28     1.28     1.28     1.28     1.24     1.24     1.24     1.24     1.24     1.24     1.24     1.24     1.24     1.24     1.24     1.24     1.24     1.28     1.28     1.24     1.28     1.24     1.28     1.24     1.28     1.24     1.24     1.24     1.24     1.24     1.28     1.24     1.24     1.24     1.24     1.24     1.24     1.24     1.24     1.24     1.24     1.24     1.24     1.   | Qatar German Co. Med       | 0.00           | 3.00      | 83.29     | 0.01  | 0.30     | 0.90        | الطبية                     |
| Cinema     1.77     1.60     76.79     0.04     2.12     3.40     السينيا (سينيا أنها المراسية (مولا)     القطال المراسية (مولا)     1.78     1.53 1     1.08     9.25     16.48     9.25     16.48     9.25     16.48     9.25     16.48     9.25     16.48     9.25     16.48     9.25     16.48     9.25     16.48     9.25     16.48     9.25     16.48     9.25     16.48     9.25     16.48     9.25     16.48     18.21     18.24     18.24     18.24     18.24     18.24     18.24     18.24     18.24     18.24     18.24     18.24     18.24     18.25     18.24     18.24     18.25     18.24  | Salam International        | 0.00           | 0.42      | 9.87      | 0.05  | 1.24     | 0.52        | السلام                     |
| العند البواد العند الع  | Medicare                   | 4.43           | 1.60      | 21.04     | 0.28  | 3.70     | 5.92        | الرعاية                    |
| viridam     0.00     1.19     0.00     -0.54     1.08     1.28     2.89       Mannai Corp.     1.86     2.49     0.00     -0.60     2.16     5.39     exacutation       Lingal     1.89     14.99     0.98     7.82     14.74     14.74       Lingal     1.80     14.99     0.98     7.82     14.74     14.74       Lingal     1.00     1.04     28.98     0.04     1.18     1.23     12.34       Judia     1.60     0.76     8.89     0.04     1.38     1.23     1.71     1.93     1.71     1.93     1.71     1.93     1.71     1.93     1.71     1.93     1.71     1.93     1.71     1.72     1.71     1.71     1.72  | Cinema                     | 1.77           | 1.60      | 76.79     | 0.04  | 2.12     | 3.40        |                            |
| viridam     0.00     1.19     0.00     -0.54     1.08     1.28     2.89       Mannai Corp.     1.86     2.49     0.00     -0.60     2.16     5.39     exacutation       Lingal     1.89     14.99     0.98     7.82     14.74     14.74       Lingal     1.80     14.99     0.98     7.82     14.74     14.74       Lingal     1.00     1.04     28.98     0.04     1.18     1.23     12.34       Judia     1.60     0.76     8.89     0.04     1.38     1.23     1.71     1.93     1.71     1.93     1.71     1.93     1.71     1.93     1.71     1.93     1.71     1.93     1.71     1.72     1.71     1.71     1.72  | Qatar Fuel                 | 5.46           | 1.78      | 15.31     | 1.08  | 9.25     | 16.48       | قطر للوقود                 |
| المراقب المعادلة الم | Widam                      | 0.00           | 1.19      | 0.00      | -0.34 | 1.08     | 1.28        |                            |
| المراقب المعادلة الم | Mannai Corp.               | 1.86           | 2.49      | 0.00      | -0.60 | 2.16     | 5.39        | مجمع المناعي               |
| البند العالمة | ·                          |                | 1.89      | 14.99     | 0.98  |          | 14.74       |                            |
| المنافر المالية المال | Baladna                    | 0.00           | 1.04      | 28.98     | 0.04  | 1.18     | 1.23        |                            |
| National Cement Co.   | Consumer Goods & Services  | 4.33           | 1.70      | 16.92     | 0.25  | 3.23     |             | الخدمات والسلع الاستهلاكية |
| Industries Qatar   8.49   1.87   8.89   1.46   6.94   12.95   المستثمرية   1.81   Industries Qatar   1.87   1.88   21.74   0.11   1.41   1.95   1.88   1.   | Ind. Manf. Co.             | 4.60           | 0.76      | 8.84      | 0.32  | 3.71     | 2.83        | التحويلية                  |
| Industries Qatar   8.49   1.87   8.89   1.46   6.94   12.95   السنتمريت   1.46   1.15   1.   | National Cement Co.        | 7.36           | 0.86      | 11.73     | 0.35  | 4.71     | 4.08        | الاسمنت                    |
| The Investors     0.00     1.48     21.74     0.11     1.41     1.95     Illustricity & Water     5.67     1.22     10.80     1.55     13.75     16.76     3.82     3.92     1.22     10.80     1.55     13.75     16.76     16.76     1.22     10.80     1.25     0.83     1.21     1.22     1.22     1.72     1.22     1.22     1.22     1.22     1.22     1.22     1.22     1.43     1.21     1.22     1.43     1.21     1.22     1.43     1.22     1.43     1.22     1.43     1.22     1.43     1.22     1.43     1.22     1.43     1.22     1.43     1.22     1.43     1.22     1.43     1.24     1.22     1.43     1.24     1.22     1.43     1.24 <td>Industries Qatar</td> <td>8.49</td> <td>1.87</td> <td>8.89</td> <td>1.46</td> <td>6.94</td> <td>12.95</td> <td>صناعات قطر</td>   | Industries Qatar           | 8.49           | 1.87      | 8.89      | 1.46  | 6.94     | 12.95       | صناعات قطر                 |
| Aamal     6.05     0.66     14.96     0.06     1.25     0.83     آلكتار الدولية       Gulf International     5.81     0.90     11.03     0.16     1.92     1.72  |                            |                |           |           |       | 1.41     |             | المستثمرين                 |
| Gulf International     5.81     0.90     11.03     0.16     1.92     1.72     الخليج الدولية       Mesaieed     5.67     1.40     13.79     0.14     1.39     1.94     سسيعيد       Inmustred     0.00     1.48     21.74     0.11     1.41     1.95     1.94       GAMCO     6.08     1.21     8.99     0.16     1.22     1.48     1.94       Industrials     7.15     1.43     9.97     0.38     2.68     1.00     1.00     1.63     1.00     1.00     1.00     2.71     1.63     1.00     1.00     1.00     2.71     1.63     1.00     1.00     1.00     2.71     1.63     1.00     1.00     2.71     1.63     1.00     1.00     2.71     1.63     1.00     1.00     2.71     1.63     1.00     1.00     2.71     1.63     1.00     1.00     2.71     1.00     1.00     2.71     1.00     1.00     1.00     1.00     1.00     1.00     1.00     1.00     1.00 <td>Electricity &amp; Water</td> <td>5.67</td> <td>1.22</td> <td>10.80</td> <td>1.55</td> <td>13.75</td> <td>16.76</td> <td>كهرياء وماء</td>   | Electricity & Water        | 5.67           | 1.22      | 10.80     | 1.55  | 13.75    | 16.76       | كهرياء وماء                |
| Mesaieed     5.67     1.40     13.79     0.14     1.39     1.94     سيعيد السيعيد المسيعيد المسيعيد المعاورة المسيعيد المس   | •                          | 6.05           |           | 14.96     | 0.06  |          |             | - 19                       |
| Mesaieed     5.67     1.40     13.79     0.14     1.39     1.94     سستال السلامية       Investment Holding     0.00     1.48     21.74     0.11     1.41     1.95     استلمار القابضة       قامكر     6.08     1.21     8.99     0.16     1.22     1.48     1.90       Industrials     7.15     1.43     9.97     0.38     2.68     1.00     1.63     1.00     1.00     1.00     1.00     2.71     1.63     2.00     1.00     1.00     1.00     2.71     1.63     2.00     1.00     1.00     1.00     2.71     1.63     1.00     1.00     1.00     2.01     2.31     1.90     1.00     1.00     1.00     0.01     1.00     0.00     0.01     1.00     0.00     0.01     1.00     0.00     0.01     1.00     0.00     0.01     1.00     0.00     1.01     1.00     1.00     1.00     1.00     1.00     1.00     1.00     1.00     1.00     1.00     1.00     1.00     1.  | Gulf International         | 5.81           | 0.90      | 11.03     | 0.16  | 1.92     | 1.72        | الخليج الدولية             |
| QAMCO     6.08     1.21     8.99     0.16     1.22     1.48     John State (March 18)     1.43     9.97     0.38     2.68     1.43     1.43     9.97     0.38     2.68     1.63     1.63     1.63     1.63     1.63     1.63     1.63     1.63     1.63     1.63     1.63     1.63     1.63     1.63     1.64     1.64     1.63     1.64     1.64     1.63     1.64     1.64     1.63     1.64     1.64     2.71     1.63     1.64     1.64     2.72     1.63     1.64     1.63     1.64     1.64     2.73     1.63     1.24     1.63     1.24     1.63     1.24     1.63     1.24     1.61     1.90     1.90     1.61     1.25     0.91     1.61     1.25     0.91     1.61     1.25     0.91     1.48     1.44     1.44     1.44     1.44     1.44     1.44     1.44     1.44     1.44     1.44     1.44     1.44     1.44     1.44     1.44     1.44     1.44     1.   | Mesaieed                   | 5.67           | 1.40      |           | 0.14  | 1.39     | 1.94        |                            |
| QAMCO     6.08     1.21     8.99     0.16     1.22     1.48     John State (March 18)     1.43     9.97     0.38     2.68     1.43     1.43     9.97     0.38     2.68     1.63     1.63     1.63     1.63     1.63     1.63     1.63     1.63     1.63     1.63     1.63     1.63     1.63     1.63     1.64     1.64     1.63     1.64     1.64     1.63     1.64     1.64     1.63     1.64     1.64     2.71     1.63     1.64     1.64     2.72     1.63     1.64     1.63     1.64     1.64     2.73     1.63     1.24     1.63     1.24     1.63     1.24     1.63     1.24     1.61     1.90     1.90     1.61     1.25     0.91     1.61     1.25     0.91     1.61     1.25     0.91     1.48     1.44     1.44     1.44     1.44     1.44     1.44     1.44     1.44     1.44     1.44     1.44     1.44     1.44     1.44     1.44     1.44     1.44     1.   | Investment Holding         |                |           |           |       |          | 1.95        | استثمار القابضة            |
| Industrials     7.15     1.43     9.97     0.38     2.68       Qatar Insurance     0.00     0.60     76.61     0.02     2.71     1.63     قطر       Doha Insurance     7.89     0.82     9.30     0.20     2.31     1.90     1.63     Insurance     1.90     0.91     Insurance     0.00     0.18     0.00     -0.61     5.19     0.91     0.91     Insurance     0.00     0.18     0.00     -0.61     5.19     0.91     0.91     Insurance     0.00     0.73     0.00     0.16     1.88     0.21     1.83     1.84     0.20     2.16     1.88     4.84     1.83     1.84     0.73     3.04     8.40     8.40     0.20     1.00     0.04     8.40     0.20     1.00     0.00     0.02     1.00     0.00     0.00     0.00     0.00     0.00     0.00     0.00     0.00     0.00     0.00     0.00     0.00     0.00     0.00     0.00     0.00     0.00     0.00     0.00 <t< td=""><td>•</td><td></td><td></td><td></td><td>0.16</td><td>1.22</td><td>1.48</td><td>قامكو</td></t<>   | •                          |                |           |           | 0.16  | 1.22     | 1.48        | قامكو                      |
| Doha Insurance   7.89   0.82   9.30   0.20   2.31   1.90   1.9   | Industrials                |                |           |           |       |          |             | الصناعات                   |
| General Insurance 0.00 0.18 0.00 -0.61 5.19 0.91 العامة   Alkhaleej Takaful 5.32 0.87 9.45 0.20 2.16 1.88 العام   Islamic Insurance 5.36 2.76 11.58 0.73 3.04 8.40 8.40   Iculum 4.24 1.83 12.49 0.24 1.61 2.95 9.24   Insurance 2.17 0.75 0.00 0.12 2.00 0.00 1.00   United Dev. Company 5.31 0.33 9.45 0.11 3.14 1.04 1.04   Barwa 6.80 0.47 8.80 0.29 5.47 2.57 2.57   Ezdan Holding 0.00 0.68 262.39 0.00 1.26 0.86 0.86   Mazaya 0.00 0.63 15.66 0.04 0.88 0.56 0.04   Mazaya 0.00 0.63 15.66 0.04 0.88 0.56 0.04   Neal Estate 5.14 0.43 10.51 0.05 1.90 0.05 0.00   Oredoo 4.60 1.23 12.69 0.74 7.59 9.35 Oroedoo   Vodafone Qatar   | Qatar Insurance            | 0.00           | 0.60      | 76.61     | 0.02  | 2.71     | 1.63        | قطر                        |
| Alkhaleej Takaful   5.32   0.87   9.45   0.20   2.16   1.88   الحمار المسلامية     Islamic Insurance   5.36   2.76   11.58   0.73   3.04   8.40   New Composition     QLM   4.24   1.83   12.49   0.24   1.61   2.95   4.24     Insurance   2.17   0.75   0.00   0.12   2.00   1.  | Doha Insurance             | 7.89           | 0.82      | 9.30      | 0.20  | 2.31     | 1.90        | الدوحة                     |
| الأساركمية العلاقة المساركة العالمية ا | General Insurance          | 0.00           | 0.18      | 0.00      | -0.61 | 5.19     | 0.91        | العامة                     |
| الأسلامية العلاقة المسلامية العلاقة العلى العلاقة العلى ا | Alkhaleej Takaful          | 5.32           | 0.87      | 9.45      | 0.20  | 2.16     | 1.88        | الخليج التكافلي            |
| التأمين لا التأمين العالمين ا | Islamic Insurance          | 5.36           | 2.76      | 11.58     | 0.73  | 3.04     | 8.40        |                            |
| التأمين لا التأمين العالمية ا | QLM                        | 4.24           | 1.83      | 12.49     | 0.24  | 1.61     | 2.95        | كيو إل إم                  |
| Barwa 6.80 0.47 8.80 0.29 5.47 2.57 2.57   Ezdan Holding 0.00 0.68 262.39 0.00 1.26 0.86 0.86   Mazaya 0.00 0.63 15.66 0.04 0.88 0.56   Neal Estate 5.14 0.43 10.51 0.05 1.90 0.05 0.06   Vodafone Qotar 6.06 1.23 12.69 0.74 7.59 9.35 Ooredoo   Vodafone Qatar 6.06 1.44 13.88 0.12 1.14 1.65 0.05 1.28 12.97 0.44 3.92 0.41 3.81 0.41 0.41 0.41 0.41 0.60 9.49 0.89 14.12 8.46 0.41   | Insurance                  | 2.17           | 0.75      | 0.00      | 0.12  | 2.00     |             |                            |
| Barwa 6.80 0.47 8.80 0.29 5.47 2.57 2.57   Ezdan Holding 0.00 0.68 262.39 0.00 1.26 0.86 0.86   Mazaya 0.00 0.63 15.66 0.04 0.88 0.56   Neal Estate 5.14 0.43 10.51 0.05 1.90 0.05 0.06   Vodafone Qotar 6.06 1.23 12.69 0.74 7.59 9.35 Ooredoo   Vodafone Qatar 6.06 1.44 13.88 0.12 1.14 1.65 0.05 1.28 12.97 0.44 3.92 0.41 3.81 0.41 0.41 0.41 0.41 0.60 9.49 0.89 14.12 8.46 0.41   |                            |                |           |           |       |          | 1.04        |                            |
| Ezdan Holding 0.00 0.68 262.39 0.00 1.26 0.86 0.86   Mazaya 0.00 0.63 15.66 0.04 0.88 0.56 0.51   Real Estate 5.14 0.43 10.51 0.05 1.90 35 Ocredoo   Vodafone Qodar 6.06 1.23 12.69 0.74 7.59 9.35 Ocredoo   Vodafone Qatar 6.06 1.44 13.88 0.12 1.14 1.65 3.65   Telecoms 4.96 1.28 12.97 0.44 3.92 3.92 3.65 3.65   Ukdrail 0.60 9.49 0.89 14.12 8.46 8.46 8.93 0.41 3.81 3.65 3.65   Nakilat 4.04 1.59 12.40 0.26 2.03 3.22 3.22 3.22   Transportation 4.01 0.93 10.83 0.37 4.07 4.07  | , ,                        |                |           | 8.80      |       | 5.47     | 2.57        | ير وة                      |
| Mazaya 0.00 0.63 15.66 0.04 0.88 0.56 العقارات   Real Estate 5.14 0.43 10.51 0.05 1.90 9.35 Ooredoo   Ooredoo 4.60 1.23 12.69 0.74 7.59 9.35 Ooredoo   Vodafone Qatar 6.06 1.44 13.88 0.12 1.14 1.65 1.28   Vodafone Qatar 4.96 1.28 12.97 0.44 3.92 14.12 8.46 1.28   Qatar Navigation 4.14 0.60 9.49 0.89 14.12 8.46 8.46 1.28   Gulf warehousing Co 2.74 0.96 8.93 0.41 3.81 3.65 <td>Ezdan Holding</td> <td></td> <td></td> <td></td> <td></td> <td></td> <td></td> <td></td>  | Ezdan Holding              |                |           |           |       |          |             |                            |
| Real Estate 5.14 0.43 10.51 0.05 1.90   Ooredoo 4.60 1.23 12.69 0.74 7.59 9.35 Ooredoo   Vodafone Qatar 6.06 1.44 13.88 0.12 1.14 1.65 1.28 12.97 0.44 3.92 1.28 1.28 12.97 0.44 3.92 14.12 8.46 1.28 1.28 12.97 0.89 14.12 8.46 8.46 1.28 1.28 1.28 0.94 0.89 14.12 8.46 3.65   | •                          | 0.00           | 0.63      | 15.66     | 0.04  | 0.88     | 0.56        |                            |
| Ooredoo 4.60 1.23 12.69 0.74 7.59 9.35 Ooredoo   Vodafone Qatar 6.06 1.44 13.88 0.12 1.14 1.65 0.60 1.28 12.97 0.44 3.92 1.28 1.28 1.297 0.44 3.92 14.12 8.46 1.28 1.28 1.297 0.89 14.12 8.46 8.46 1.28 1.28 1.28 0.41 3.81 3.65   |                            |                |           |           | 0.05  |          |             | العقارات                   |
| Vodafone Qatar 6.06 1.44 13.88 0.12 1.14 1.65 1.65   Telecoms 4.96 1.28 12.97 0.44 3.92 1.28 1.28   Qatar Navigation 4.14 0.60 9.49 0.89 14.12 8.46 14.12   Gulf warehousing Co 2.74 0.96 8.93 0.41 3.81 3.65 3.65   Nakilat 4.04 1.59 12.40 0.26 2.03 3.22 3.22   Transportation 4.01 0.93 10.83 0.37 4.07 4.07  |                            |                |           |           |       |          | 9.35        |                            |
| Telecoms 4.96 1.28 12.97 0.44 3.92   Qatar Navigation 4.14 0.60 9.49 0.89 14.12 8.46   July Warehousing Co 2.74 0.96 8.93 0.41 3.81 3.65   Nakilat 4.04 1.59 12.40 0.26 2.03 3.22   Transportation 4.01 0.93 10.83 0.37 4.07  |                            |                |           |           |       |          |             |                            |
| Qatar Navigation 4.14 0.60 9.49 0.89 14.12 8.46 الملاحة   Gulf warehousing Co 2.74 0.96 8.93 0.41 3.81 3.65 مخازن   Nakilat 4.04 1.59 12.40 0.26 2.03 3.22 ناقلات   Transportation 4.01 0.93 10.83 0.37 4.07  |                            |                |           |           |       |          |             |                            |
| Gulf warehousing Co 2.74 0.96 8.93 0.41 3.81 3.65 مخازن   Nakilat 4.04 1.59 12.40 0.26 2.03 3.22 نافلات   Transportation 4.01 0.93 10.83 0.37 4.07 4.07   |                            |                |           |           |       |          | 8.46        |                            |
| Nakilat 4.04 1.59 12.40 0.26 2.03 3.22   Transportation 4.01 0.93 10.83 0.37 4.07   | •                          |                |           |           |       |          |             |                            |
| Transportation 4.01 0.93 10.83 0.37 4.07  |                            |                |           |           |       |          |             | •                          |
| •   |                            |                |           |           |       |          |             |                            |
|   | Market                     | 2.73           | 2.17      | 18.77     | 0.31  | 2.71     |             |                            |

Source: Refinitiv Eikon; Note: The above-mentioned indicators were calculated according to the latest reliable financial data.

## **DISCLAIMER**

It is understood that any opinions expressed by Commercial Bank Financial Services or its affiliates as to the commentary, market information, and future direction of prices of specific securities reflects the views of the individual analyst who issued them, and not necessarily represent the views of Commercial Bank Financial Services or its affiliates in any way. In no event shall CBFS or its affiliates have any liability for any direct or indirect losses incurred in connection with any decision made, action or inaction taken by any party in reliance upon the information provided in this materials or for any delays, inaccuracies, errors in, or omissions of the said information.



Contact: Commercial Bank Financial Services Dealing Room +974 - 44495050 www.cbfin.ga